## HTM1SS



CATEGORY

**TOPAZ RANGE** 

RANGE

**Topaz Compact** 

THALL

REFRIGERATOR

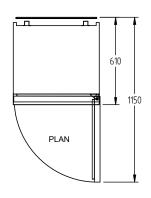
TVDE

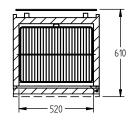
CELE CONTAINED

DOOR

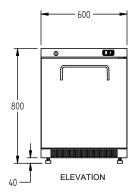
-1




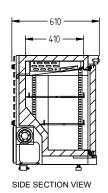


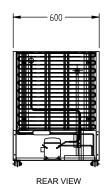


PLAN SECTION VIEW









SPECIFICATIONS	
CAPACITY LITRES	120
TEMPERATURE - 32°C AMBIENT ENVIRONMENT	1°C / 4°C
DIMENSIONS - W X D X H MM	600 x 610 x 803
WEIGHT UNPACKED (KG)	60
DOOR TYPE	Standard: S (Solid Door)
FINISH (INTERIOR AND EXTERIOR EXCLUDING REAR AND UNDER)	S (Stainless Steel)
SHELVES	2
ELECTRICAL	
POWER SUPPLY	10 amp
POWER CABLE LENGTH (METRES)	2
RUNNING AMPS	1.2
	<u>'</u> '

GAS TYPE	
REFRIGERANT	R134a
PERFORMANCE	
KWH/24HR READING	3.03
TEMPERATURE CLASS	M1
AMBIENT RATING	32°C